A Student Guide to Using Microsoft Teams

Teams is a chat-based collaboration tool that provides the ability to work together and share information via a common space. Work/Assignments are set via Teams

You can access Teams either using a web browser or downloading the Teams app for Android and iOS. Teams is also available for PC and Mac


Web browser method (Internet Explorer, Edge, Chrome, Firefox)

To access Teams visit the college website

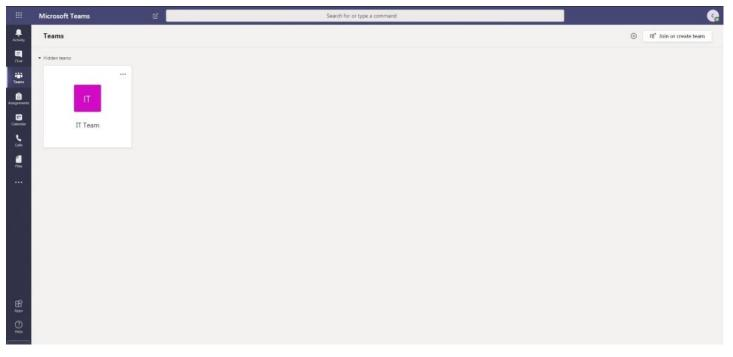
Once loaded click Remote Login



Scroll down and click Teams button and sign in using your college login credentials



Once loaded, you will be shown the main page with the Teams you are in



Uploading an assignment via a web browser

Your teacher can set assignments for you to complete

On the left of the screen, you will see a new notification every time your teacher sets a new assignment for you. This will be shown under **Activity**

You can also view them via Assignments

	Microsoft Teams	Search for or type a command					
L. Activity	< All teams	1	ಕೆರೆ General Posts Files Class Notebook Assignments Grades				
() Teams	ໍ ເ ິິງ		Upcoming				
Assignments	Example Class		V Assigned (1)				
	General	0	Example Tasks Due tomorrow at 23:59				
			> Completed				

Click on the assignment to access the task

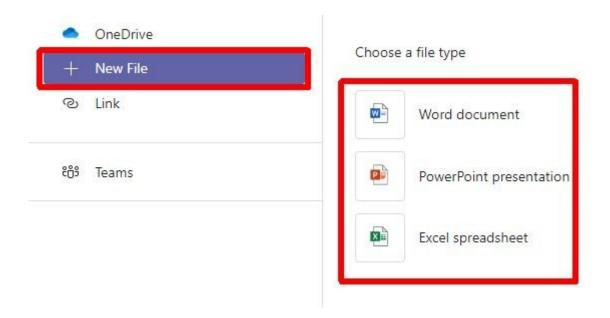
To add some work, we first need to create a new document, then complete our work in it

Using a new file

Click on New File

OneDrive	OneDrive	
+ New File	V 🗂 Name	Modified
ල Link		
ະໍດິອີ Teams		

Decide what format you will be submitting your work, Word, PowerPoint or Excel



Give the assignment document a name and then click Attach

• 0	neDrive	Choose a different type
+ N	lew File	
® U	nk	File name character
දිලීම Te	sams	
€ U	Ipload from this device	Cancel Attach

You have now created your document that you can start writing your work into. To start your work, click on the **document name** and it will Open Microsoft Word

K Back	T	
Character Profile Due today at 23:59		Points No points
Instructions Write a character profile		
My work	4	
character.docx		
+ Add work		

Type your work in the document, it saves automatically and when you have finished, click **Close**

ッシーロー 🔮 Calibri (Body) – 11 – A' A' B I U 🖉 – Ao … 田田 田 田 田 田 一 A・	,O Find v	B. Contrato	
		 Dictate 	10
Page 1 of 1 0 words English (US)			G 00% +

Now return to the Assignments tab

Make sure your work is attached under My work

Make sure that you have your work attached and that it is not blank

Click **+ Add work** if any additional documents are to be uploaded. Click the **Hand in** button to submit your work to your teacher

General Posts Files Class Notebook Ad	ssignments Grades	u" (
< Back		Hand in
Example Tasks Due tomorrow at 23:59	Points No points	
Instructions Describe the character		
My work		
Character docx		
+ Add work		

Your teacher can now look at your work and give you feedback if required

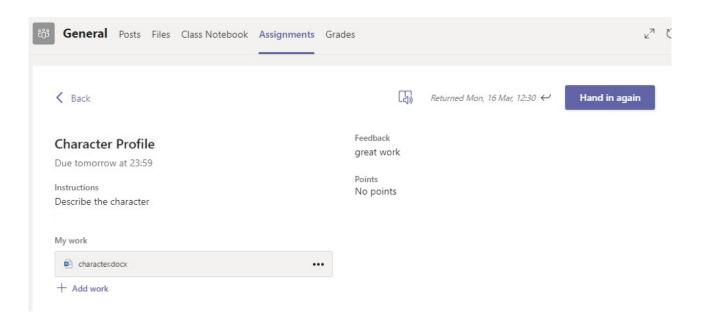
If you have successfully handed in your work, you will see an animation



Teams – Getting feedback and responding to feedback

Click on the **Activity** button and it brings you to your feed. Any message(s) in **bold** means you have not yet read them

Clicking **Assignments** you can then view the feedback given by the teacher shown on the right hand side of the screen



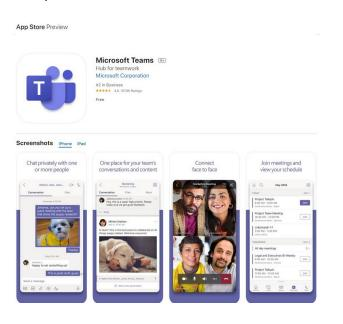
Android or iOS method

Uploading an assignment via a mobile or tablet device

Teams is also available from the App Store for iOS devices and from the Play Store for Android devices

iOS Compatibility

Requires iOS 10.0 or later



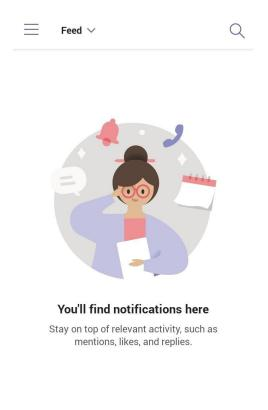
Android Compatibility Requires Android 4.4 and up



Once downloaded just tap the **Teams** icon, tap **Sign in** and enter your **college email account.** You will be re-directed to the college sign in page where you enter your **college login credentials**

Read, swipe / tap Next on the introduction welcome messages and tap Got it

Turn on notifications for Teams so that you get an instant notification when your teacher has set you a new piece of work or posted an important message Once done, you are shown the Teams screen





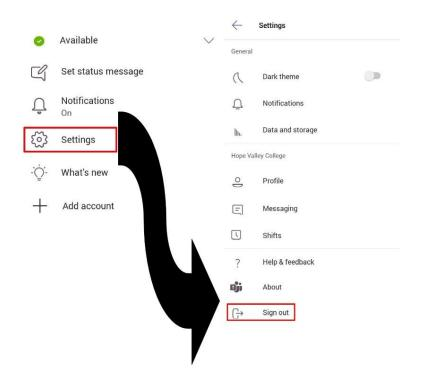
Along the bottom of the screen are the functions that you would find just like viewing on the desktop version

To upload a document, follow the guide above as uploading a document from a phone or tablet is the same process

However, ensure you have Office programs installed on your device in order to edit/create documents if you are creating a new document

Otherwise, create a document you wish to use and save this to your OneDrive or local device to upload

If you receive any error messages or have any problems uploading documents to Teams then tap the 3 lines at the top of the screen, tap **Settings** > **Sign out**



Sign back in and try the upload again

Teams is also available to download for the PC / Mac

Downloading the client version is a better way of accessing Teams

System Requirements

- PC Requires Windows 7 or later
- Mac Requires OSX 10.10 or later

Click https://teams.microsoft.com/downloads

Depending on the Operating System you are running you will be shown the following pages:

PC

Click on **Download for desktop**

Microsoft Microsoft 365 Microsoft Teams Plans a	and pricing Features ~ Resourc	es 🗸 Download Teams		All	Microsoft \sim Search ρ Sign in	8	
					o ·		
		< >		05	Search or type a command		
			Seams Adventure Works Cycles	Adventure Wor	rks Cycles > Marketing 🎓 …		
			General		neNote Our SharePoint Survey: New Bile Designs 🗸	+	
		S	Marketing	····	SURVEY PREVEN	4475	
			- · · ·	•			
		10:10	5.0		irst reaction to the product?		
Download Microsoft Te	eams	🚱 Chat	C	1500			
Connect and collaborate with anyone from anywhere on Teams.		Q. Search	٩				
Download for desktop Download for mobile		• WEllis Family Kasper: Hi morn, w	10:09 AM what is for dinner?	100			_
		Amelie Whittle Sounds good. That	8.38 AM		Antienet 2.445 Skuped 2.700		_
		Sounds good. That	nks		Annered 2.445 Skipped 2.500		
		Laila Zakis Can you confirm th	Yesterday ne place we are	Very positive		50.55%	u
		Con Elliot Ellis	Yesterday	Somewhat positiv	<	24.79%	
		Do you have that the	racking number	Neutral		15.99%	
		Tobias Wolfe	Yesterday	Somewhat negati	ve	4.17%	1
		11 send it to you la		Very negative		4.50%	
		David Mariano	3/31/2020 bund the corner	Total Respondent			2,4

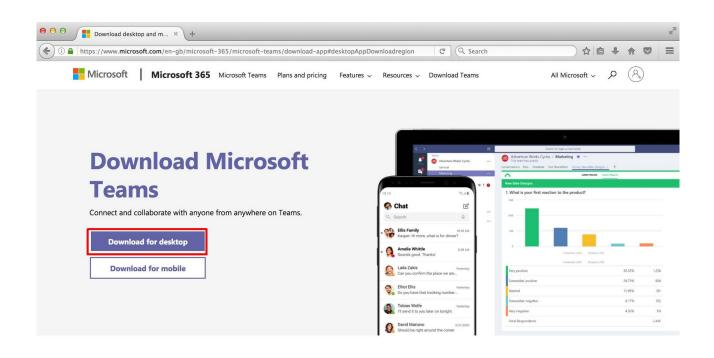
Download Teams on your desktop for work
Download Teams
Get the Teams mobile app
é #
Enter your email address and we'll send a download link.
Send now
How your email address is used. ①

Once downloaded, install the program and log in with your college login credentials

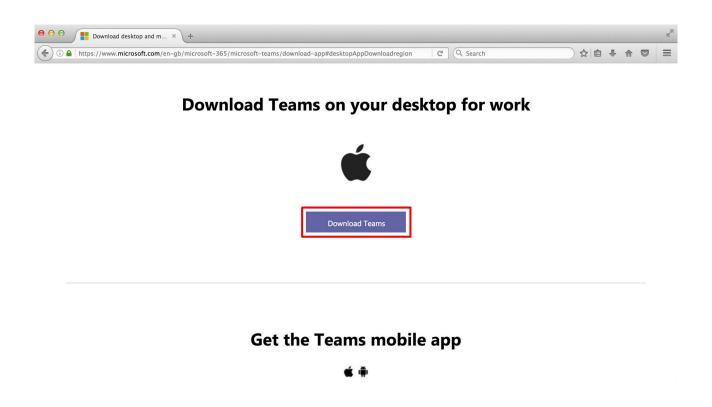
Which will then load this page. Click **Download Teams**

Мас

Click on **Download for desktop**



Which will then load this page. Click Download Teams



Once downloaded, install the program and log in with your college login credentials